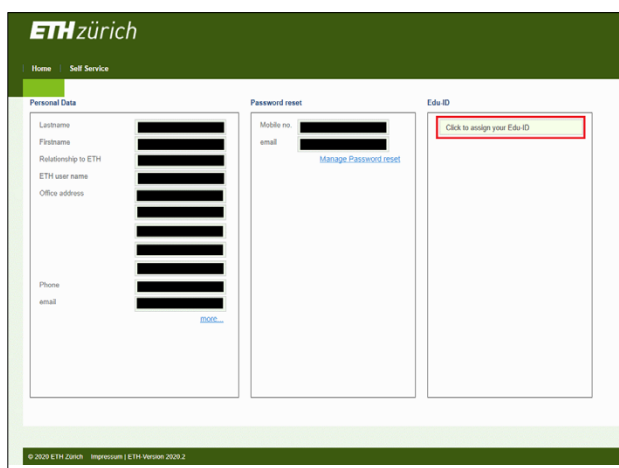


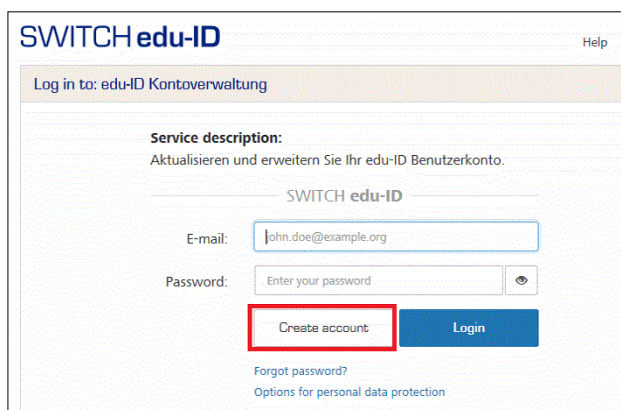
# Instructions: Registration ETH Library @swisscovery for members of ETH Zurich

A SWITCH edu-ID login will be created and linked to your ETH account to allow you to use the library services.

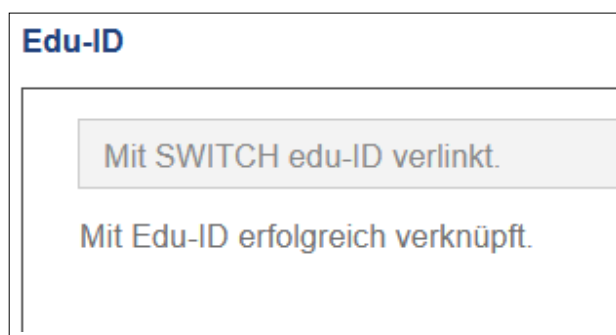
1. Log in to the Identity Web Center at <https://password.ethz.ch/> with your ETH account and click "Link edu-ID".



2. If you don't have a SWITCH edu-ID, click "Create account".



3. After registering and confirming your email address, log in with the newly created account. You will be taken back to the Identity Web Center, where you will see the message "Linked with SWITCH edu-ID".



4. Use your SWITCH edu-ID to register with swisscovery at <https://registration.slsp.ch/?iz=eth>. You can use your account once registration has been confirmed.



ETH Zurich  
ETH Library  
Rämistrasse 101  
8092 Zurich  
[www.library.ethz.ch](http://www.library.ethz.ch)